

# SafeGuard™ DIESEL GENERATOR SET

HYSG-20









#### 60Hz STANDBY UL2200 & CSA





VOLTAGE VAC	120/240V	120/208 <b>V</b>	139/240V	277/480V	347/600V**
RATING	Standby	Standby	Standby	Standby	Standby
PHASE	1	3	3	3	3
PF	1.0	0.8	0.8	0.8	0.8
HZ	60	60	60	60	60
KW	20	20	20	20	20
KVA	20	25	25	25	25
AMPS	83.3	69	60	30	24
SKVA@30% VOLTAGE DIP	N/A	N/A	N/A	N/A	N/A

<sup>\*\* 600</sup> Volt configuration not available as UL2200 certified generator

### **Description**

HIPOWER<sup>®</sup> SafeGuard<sup>™</sup> generators are an efficient, reliable and versatile source of mobile electrical power. Designed to operate in the most extreme working conditions. All HIPOWER® SafeGuard<sup>™</sup> Generators combine an innovative design and the use of high quality materials that provide the user with the most dependable power that you can rely on for non-stop power with easy to operate controls. Powered by a radiator-cooled, industrial YANMAR Diesel engine, which meets current Environmental Protection Agency (EPA) TIER 4 Interim exhaust emission regulations, driving a single bearing, four-pole, three-phase alternator, with IP23 protection. The Standby Power kW rating for generator set is given with a 125 °C alternator winding temperature rise.

### **HIPOWER®** Features and Benefits

**YANMAR Diesel Engine:** Long-life, heavy-duty, 4-cycle, direct injection engine for economy of operation and maximum reliability and durability. Capable of full rated load acceptance in one step.

Cooling: Radiator with belt driven pusher fan.

Air Filter: Heavy-duty replaceable element air-cleaner.

**Alternator:** Single bearing, rotating field, self-excited, self-ventilated, 12-wire re-connectable, and 4-wire dedicated for single phase version, 60Hz brushless alternator, Class H insulation. Automatic voltage regulator (AVR) providing close voltage regulation and skVA starting capability for electric motor loads.

Certification: ISO 8528-5.

### **HIPOWER®** Features and Benefits

**Enclosure:** Fabricated in 11-gauge steel, powder coated with finish that exceeds 1000-hr salt spray test, minimum outside fasteners and four points lift. Vertical air discharge for quiet operation. Wide steel lockable access doors with seals, easy access for maintenance and service activities, lift off stainless steel hinges, corrosion resistant hardware and fasteners.

**Exhaust:** Low noise, steel residential-type exhaust silencer.

**Fuel Filtration:** Standard and secondary water separator with visible level on fuel filters.

**Controls:** Digital control panel with manual and automatic start and stop features. Many programmable automatic functions for local and remote controls with LED lights, tamper proof engine hour recorder. Load Connections: Covered distribution panel for easy access to cable power outlets, receptacles, lugs and Camloks.

Codes and Standards Compliances used where applicable











## APPLICATION DATA

ENGINE SPECIFICATION	
Manufacturer	YANMAR
Model	4TNV84T BGGEH
EPA certified	Tier 4 i
Crankshaft speed	1,800 rpm
Туре	Diesel, 4-stroke
Injection	Direct
Aspiration	Natural
Number of Cylinders	4
Cylinder arrangement	In-line
Displacement CID (liters)	121.7 (1.995)
Bore and Stroke ins (mm)	3.3 X 3.54 (84 X 90)
Nominal power	35.9 hp
Cooling	Liquid
Governor	Electronic
Governor Regulation Class	ISO 8528 Part 1 Class G3
Frequency Regulation	Isochronous
Starting motor & alternator	12 volt
Compression ratio	19.0:1
Air cleaner type	Dry - light duty, single stage
Exhaust gas flow cu. ft./minute (cu.m. /minute)	265.5 (7.52)
Max. Exhaust temp at full load degrees °F (°C)	1040 (560)
Max. permissible back pressure - ins H2O (kPA )	47.24 (11.75)
COOLING SYSTEM	
Engine cooling air flow - cu. ft./min (cu. m/min)	34.8 (1.0)
Alternator cooling flow - cu. ft./min (cu. m/min)	4.18 (0.122)
Total cooling air flow (engine + alternator + combustion) - cu. ft./min (cu. m/min)	41.86 (1.203)
Total cooling capacity - US gallons (liters)	1.5 (5.8)
Max. Operating Temperature °F (°C)	131 (55)
LUBRICATION SYSTEM	
Oil pan capacity - US gallons (liters)	1.9 (7.2)
Oil pan capacity with filter - US gallons (liters)	1.95 (7.4)
Oil cooler	Water - cooled
	SAE 10W30 - API (CF, CF-4, CI-4) - refer to owners manual
Recommended lubricating oil grade	
Oil consumption at full load	0.14% of fuel
Oil pressure – psi (kPA)	49.74 (342.9)
ENGINE ELECTRICAL SYSTEM	
Starting motor voltage	12 volt
Cold Cranking Amps - minimum	66 Amp
Battery charging Alternantor	
Battery capacity	740 Amps













# APPLICATION DATA

FUEL SYSTEM			
Recommended fuel	# 2 - ULSD		
Fuel supply line, min. ID mm(in.)	0.19 ( 9 )		
Fuel return line,min. ID, mm (in.)	0.19 ( 9 )		
Max. lift, fuel pump, type, m (ft)	1.85 ( 6 )		
Fuel filter	Replaceable Element		
FUEL COMPSUNTION	Standby Power Rating		
100% load - US gallons/hour	1.97		
75% load - US gallons/hour	1.47		
50% load - US gallons/hour	1.02		
25% load - US gallons/hour (liters)	0.83		
ALTERNATOR SPECIFICATION			
Manufacturer	STAMFORD		
Model	S0L2-M1 - PI144D(600V)		
Voltages	120/208V - 277/480 - 120/240V - 347/600V		
Alternator Type	Four pole, rotating field		
Excitation System	Brushless		
Power factor	0.8 / 1.0		
Number of leads	12 leads, reconnectable (three phase) - 4 leads dedicated (Single phase)		
Stator Pitch	2/3		
Insulation	Class H		
Windings - Temperature Rise	125/40° C		
Enclosure (IEC-34-S)	IP23		
Bearing	Single, sealed		
Coupling	Flexible disc		
Amortisseur windings	Full		
Voltage regulation – no load to full load with AS480 AVR	± 1%		
TIF	<50		
Radio Frequency Emissions compliance	Meets requirements of most industrial and commercial applications		
Line harmonics	5% maximum		
STANDARD ACCESSORIES			
Radiator with pusher fan	Main line ABB UL listed circuit breaker for overload protection		
Control Panel CEM7 (See over for details)	Heated Control Panel		

OPTIONAL ACCESSORIES				
Battery with Cables	Anti-Condensation Heater			
Battery Blanket	Water Jacket heater			
• 6 Amp Battery charger, 12VDC	• 24h - ULC142 fuel tank			
• Fuel Tank raiser				

Codes and Standards Compliances used where applicable











### **CONTROL SYSTEMS STANDARD FEATURES** - Generator Digital Control

HIPOWER® Control Panel: Hipower digital controller with auto and manual start capability. Digital readout for: volts between each phase & neutral, volts between phases, amps per phase, frequency, kW and kVA power, power factor, KW hour with accumulation by day, month and year, fuel reserve, oil pressure, coolant temperature, battery volts and charging alternator volts, engine speed, hours running. Engine alarms for high coolant temperature, low oil pressure, emergency stop activated, battery charging failure, low coolant level, low fuel level, over-speed, under-speed and low battery volts.


Engine alarms included: High coolant temperature, low oil pressure, low coolant level, unexpected shutdown, low fuel level, stop failure, low battery voltage, battery charging alternator failure, over-speed, under-speed, start failure and emergency stop. Support of engines with ECU (J1939, Modbus and other proprietary interfaces); alarm codes displayed in text form.

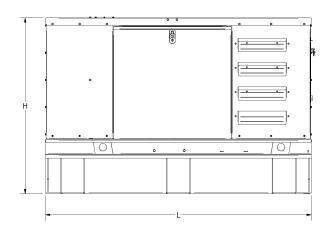


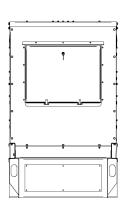
Alternator alarms included: Overload, unbalanced voltage, over voltage, under voltage, over frequency, under frequency, short circuit and reverse power.

### **DIMENSIONS, WEIGHTS & SOUND LEVELS**

#### **ENCLOSED SET**







CONFIGURATION	Fuel Tank Data (Standard)		Generator Data *				
	Run Time Hours	Capacity (Gals)	L = Length	W = Width	H = Height	Weight Ibs	dBA
Enclosed Set	24*	50*	78"	30"	37" - (49"*)	1510 - (2110*)	66

<sup>\*</sup> Optional 24h ULC142 fuel tank



Intertek

Conforms to UL STD 2200 Certified to CSA STD C22.2#100 Certified to CSA STD C22.2#14 REV1











